

STT1845 **DATA SHEET**

RF Load 2 Watts To 18 GHz Passivated Stainless Steel TNC Male

RF termination (also called RF load or dummy load) STT1845 from Fairview Microwave operates from DC to 18 GHz and handles up to 2 Watts (CW). This TNC termination (or load) has a male gender. STT1845 TNC load termination offers 1.3:1 max VSWR.

RF terminations / loads are critical passive components in many RF, microwave and millimeter wave systems where signal reflection from unused ports can reduce the signal integrity and can potentially damage the device. By terminating an unused port with a matched load (dummy load), the incident energy will be absorbed with minimal reflection. These radio frequency termination components are commonly used to terminate devices such as couplers, circulators, and switches. Loads / terminations are also widely used in measurement systems to ensure accurate results. Fairview offers a large selection of in-stock RF, microwave and millimeter wave terminations up to 65 GHz with great performance over the entire operating range and with power handling capabilities up to 800 Watts (CW).

Electrical Specifications

Description	Min	Тур	Max	Units
Frequency Range	DC		18	GHz
Impedance		50		Ohms
VSWR			1.3:1	
Input Power (CW)			2	Watts
derated linearly to 0.2V	V at +125°C			
Input Power (Peak)			500	Watts
5µs pulse, 0.02% duty	cycle			

Features:

- DC to 18 GHz Frequency Range
- VSWR 1.3:1 Max
- Max Power 2 Watts (CW)
- TNC Male Coaxial Interface

Applications:

- Wireless
- SatCom
- Radar Systems
- Test and Measurement
- Commercial and Military Communication

Performance by Frequency

Description	F1	F2	F3	F4	F5	Units
Frequency Range	DC - 4	4 - 12.4	12.4 - 18			GHz
VSWR, Max	1.1: <mark>1</mark>	1.25:1	1.3:1			

Mechanical Specifications

Size	
Length	1.1 in [27.94 mm]
Width	0.63 in [16 mm]
Weight	0.071 lbs [32.21 g]

Configuration

Connector	
Connector	Specification

TNC Male MIL-STD-348

Fairview Microwave 1130 Junction Dr. #100 Allen, TX 75013 Tel: 1-800-715-4396 / (972) 649-6678 Fax: (972) 649-6689 www.fairviewmicrowave.com sales@fairviewmicrowave.com






Material Specifications

Description	Material		Plating				
Connector 1 Contact	Beryllium Copper		Gold MIL-PRF-39012		_		
Insulation	PTFE						
Body	Passivated Stair	nless S	teel	QQ-P-35	5		
Coupling Nut	Passivated Stair	iless S	teel	QQ-P-35	5		
Housing	Passivated Stair	nless S	teel	QQ-P-35	5		
		_			_		
vironmental Specific Temperature Operating Range	cations	-55 t	o +12	5 deg C			
Environmental Specifica Meets MIL-DTL-39030 e		remer	nts.				
mpliance Certification RoHS Compliant REACH Compliant	ons (visit www.Fai	Yes	/licrow 7/201		curre	nt docum	ent)
otted and Other Dat	2						

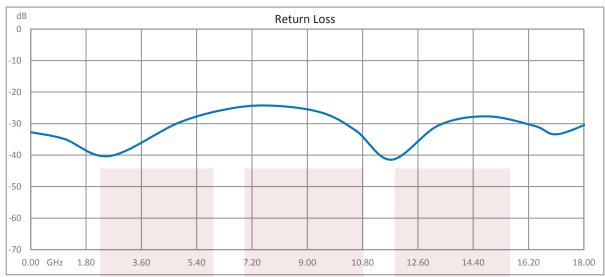
Plotted and Other Data

Notes:









Typical Performance Data

RF Load 2 Watts To 18 GHz Passivated Stainless Steel TNC Male from Fairview Microwave is in-stock and available to ship same-day. All of our RF/microwave products are available off-the-shelf from our ISO 9001:2008 certified facilities in Allen, Texas. Fairview Microwave is RF on-demand.

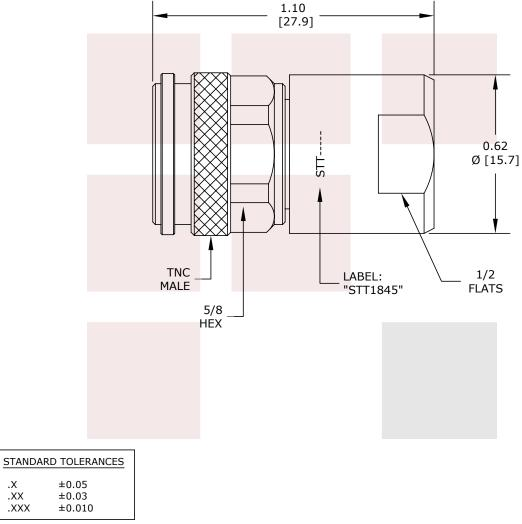
For additional information on this product, please click the following link: RF Load 2 Watts To 18 GHz Passivated Stainless Steel TNC Male STT1845

URL: https://www.fairviewmicrowave.com/rf-load-2-watts-18-ghz-tnc-male-stt1845-p.aspx

The information contained in this document is accurate to the best of our knowledge and representative of the part described herein. It may be necessary to make modifications to the part and/or the documentation of the part, in order to implement improvements. Fairview Microwave reserves the right to make such changes as required. Unless otherwise stated, all specifications are nominal. Fairview Microwave does not make any representation or warranty regarding the suitability of the part described herein for any particular purpose, and Fairview Microwave does not assume any liability arising out of the use of any part or documentation.







*STANDARD TOLERANCES APPLY ONLY TO DIMENSIONS IN INCHES

.х

.xx

.XXX

FAIRVIEW MICROWAVE INC.	NOTES: 1. UNLESS OTHERWISE SPECIFIED ALL DIMENSIONS ARE NOMINAL. 2. ALL SPECIFICATIONS ARE SUBJECT TO CHANGE WITHOUT NOTICE AT ANY TIME. 3. DIMENSIONS ARE IN INCHES [mm].					
TITLE RF Load 2 Watts To 18 GHz Passivated Stainless Steel TNC Male	DWG NO STT1845			CAGE CODE 3FKR5		
	CAD FILE 041316	SHEET	SCALE	E N/A	SIZE A	3045

1130 Junction Dr. #100 Allen, TX 75013 | Tel: 1-800-715-4396 / (972) 649-6678 / Fax: (972) 649-6689