

FMCP1043 DATA SHEET

Drop-In 90 Degree Hybrid Coupler From 500 MHz to 3 GHz Rated To 125 Watts

The FMCP1043 operates from 500 MHz to 3 GHz and can handle 125 watts of power with 18 dB isolation. The package is 2.2 inch by 0.8 inch with gold plated silver leads and can be attached to a heat sink and PCB by screws. Gold plated leads are resistant to oxidation for ease of soldering and ensuring superior electrical performance of 1.3:1 VSWR and an insertion loss of 0.6 dB.

The FMCP1043 is part of Fairview Microwave's family of 90 degree hybrid couplers in drop-in packages. These couplers feature small drop-in packages that can handle power up to 1,000 Watts. They are available in both narrow and broad bandwidths. These quadrature hybrids are excellent for any situation to either equally split an input signal into two paths with a 90 degree phase shift between them or to combine two signals while maintaining high isolation between them.

Electrical Specifications

Description	Min	Тур	Max	Units
Frequency Range	0.5		3	GHz
Impedance		50		Ohms
Phase Difference		90		Degrees
Insertion Loss			0.6	dB
Isolation	18			dB
VSWR			1.3:1	
Amplitude Balance		0.8		dB
Phase Balance		5		Degrees
Input Power (CW)			125	Watts

Mechanical Specifications

Size Length Width Height Weight Body Plating Specificati	on	2.2 in [55.88 mm] 0.2 in [5.08 mm] 0.8 in [20.32 mm] 0.0326 lbs [14.79 g] MIL-DTL-5541		
Configuration RF Connector Type Contact Material and Plating		Pin Silver, Gold		
Environmental Specifi	cations			
Temperature Operating Range		-55 to +85 deg C		
document)	ons (visit www.Fa	irviewMicrowave.com for curre	nt	
RoHS Compliant REACH Compliant		12/17/2015		
Plotted and Other Dat Notes:	a			



Features:

- High Power
- 18 dB isolation
- 500 MHz to 3 GHz Frequency Range
- Gold Plated Silver Leads
- 2.2 inch by 0.8 inch package
- Clear Chem Film Per MIL-DTL-5541

Applications:

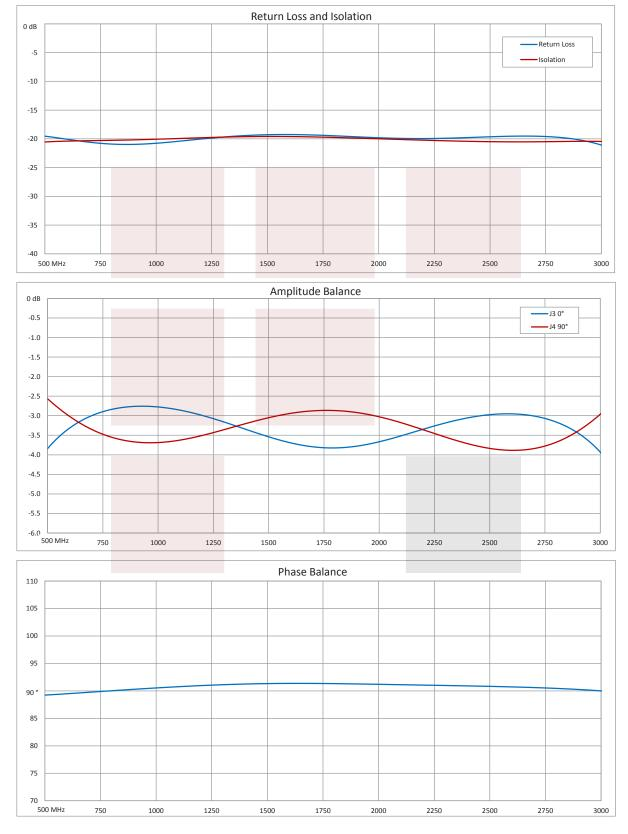
- Test and measurement
- Military Communications
- Commercial Communications
- Wireless Communications
- SATCOM
- Military Electronic Systems

Fairview Microwave 1130 Junction Dr. #100 Allen, TX 75013 Tel: 1-800-715-4396 / (972) 649-6678 Fax: (972) 649-6689 www.fairviewmicrowave.com sales@fairviewmicrowave.com





Typical Performance Data









Drop-In 90 Degree Hybrid Coupler From 500 MHz to 3 GHz Rated To 125 Watts from Fairview Microwave is in-stock and available to ship same-day. All of our RF/microwave products are available off-the-shelf from our ISO 9001:2008 certified facilities in Allen, Texas. Fairview Microwave is RF on-demand.

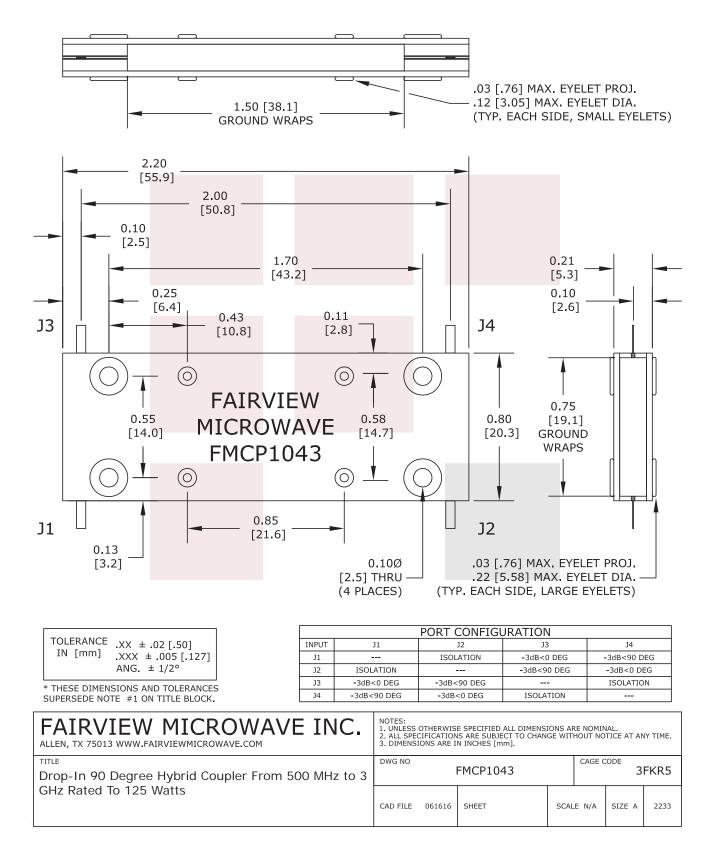
For additional information on this product, please click the following link: Drop-In 90 Degree Hybrid Coupler From 500 MHz to 3 GHz Rated To 125 Watts FMCP1043

URL: http://www.fairviewmicrowave.com/pin-90-degree-hybrid-coupler-500-mhz-3-ghz-125-watts-fmcp1043-p.aspx

The information contained in this document is accurate to the best of our knowledge and representative of the part described herein. It may be necessary to make modifications to the part and/or the documentation of the part, in order to implement improvements. Fairview Microwave reserves the right to make such changes as required. Unless otherwise stated, all specifications are nominal. Fairview Microwave does not make any representation or warranty regarding the suitability of the part described herein for any particular purpose, and Fairview Microwave does not assume any liability arising out of the use of any part or documentation.

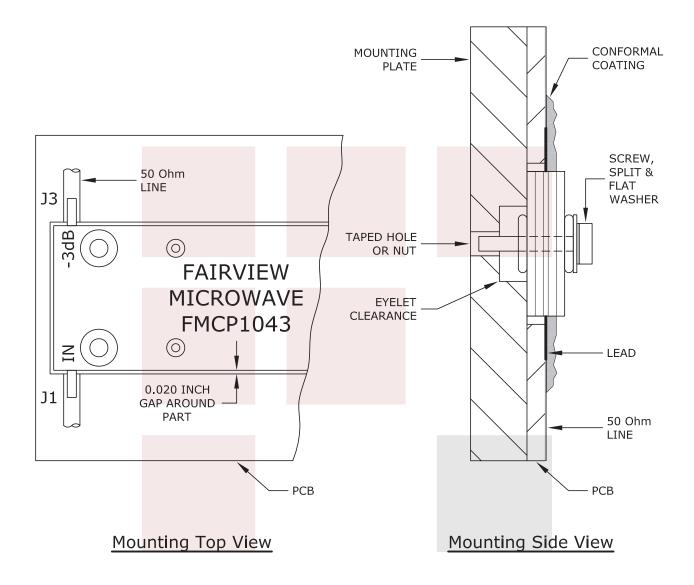












NOTE:

- 1. CONFORMAL COATING IS RECOMMENDED AT THE LEAD / 50 Ohm LINE INTERFACE FOR HIGH POWER APPLICATIONS TO PREVENT VOLTAGE ARCING.
- 2. TO INSURE PROPER GROUNDING THE BOTTOM PLATE OF COUPLER MUST LAY FLAT ON MOUNTING SURFACE. PLEASE ALLOW CLEARANCE FOR ALL EYELET PROJECTIONS IN BASE PLATE.
- 3. SOLDER LEADS TO 50 Ohm LINES USING LEAD FREE OR Sn63 ALLOY.
- 4. TORQUE STAINLESS STEEL SCREW, SPLIT AND FLAT WASHER TO 2.5 in-lbs.

FAIRVIEW MICROWAVE INC.	NOTES: 1. UNLESS OTHERWISE SPECIFIED ALL DIMENSIONS ARE NOMINAL. 2. ALL SPECIFICATIONS ARE SUBJECT TO CHANGE WITHOUT NOTICE AT ANY TIME. 3. DIMENSIONS ARE IN INCHES [mm].					
Drop-In 90 Degree Hybrid Coupler From 500 MHz to 3	DWG NO FMCP1043			CAGE CODE 3FKR5		
GHz Rated To 125 Watts	CAD FILE 061616	SHEET	SCALE	E N/A	SIZE A	2233